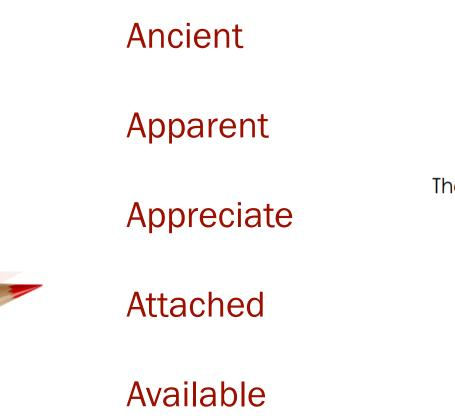


Week 3 spelling







Average

#### Figure This

Print each of your spelling words. Then draw around each word. Study the shape or "figure" of each word.

Monday 18<sup>th</sup> January

that







### Apparent

Appreciate

#### 1-2-3

Classify your words according to the number of syllables it has.

<u>One syllable</u>	<u>two syllable</u>	<u>three syllable</u>
cat	brother	elastic
ball	friendly	correctly

Attached

Available

# Average

Tuesday 19<sup>th</sup> January





### Apparent

### Appreciate

## Attached

Available

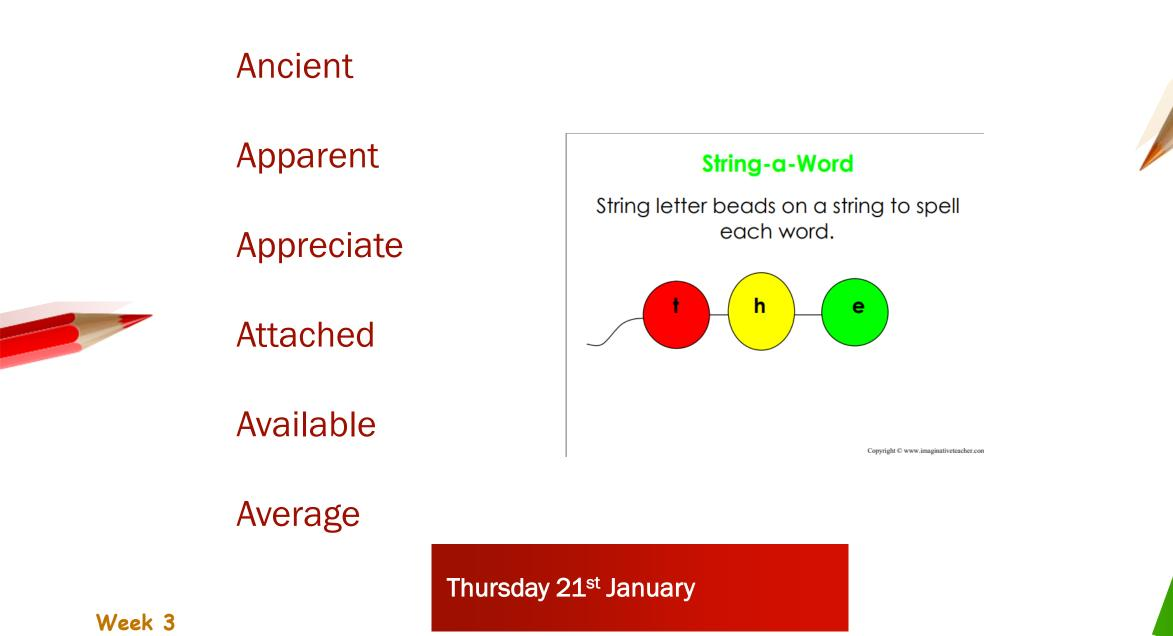
# Average

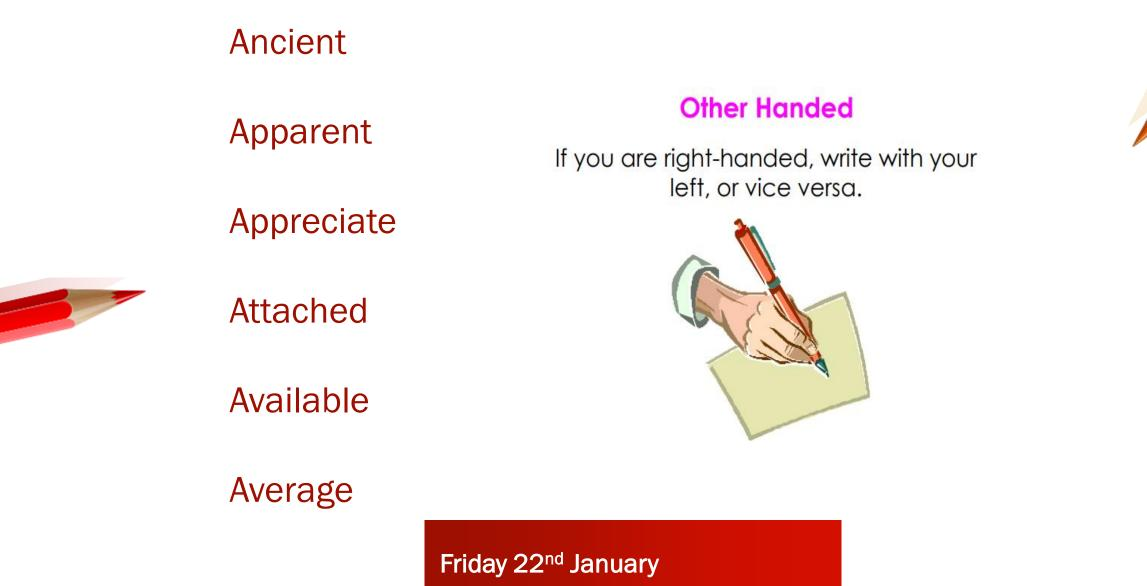
Wednesday 20<sup>th</sup> January

#### **Design It**

Create a graphic design with your words. With a pencil, lightly outline a design or picture. Outline the perimeter of your design with your spelling words or fill in the interior of your design by writing each spelling word several times. Display your masterpiece.

Week 3





Week 3

6